# controls & lifts



#### MAST LIFT

This twin column, 3-position lift with its welded tubular frame is rated to 650 pound capacity. Safety features include plc monitoring of trolley movement, fall protection and floor guards.

(speed check conveyor

A Member of the White Conveyors Family



Both electric and pneumatic lifts are available from 1,000 pound to 3,000 pound capacity. Safety features include plc monitoring of trolley movement and floor guards.



**COMPUTERIZED CONTROL SYSTEM**Flexible designs include sorting by weight and/or count, and rail control with washer/



5345 TRUMAN DR., DECATUR, GA 30035-3977 PHONE NO. 770.981.5490 TOLL FREE: 1.800.241.0990 FAX: 770..981.9849 EMAIL: sales@speedcheckconveyor.com www.speedcheckconveyor.com



A Member of the White Conveyors Family



material handling solutions for the linen supply industry

soiled sorting-soiled and clean storage- clean distribution





#### **SOILED SORTING OPTIONS:**

You decide..... we offer 1) manual sort,
2) sort on belt, 3) sort on slings "in and out" and 4) sort on slings;
sorting solutions for rental or NOG customer linens



### SORT ON BELT SORTING SOLUTION:

Sort employees sort into dual sort bins; soiled linen is collected in slings; when target weight is acheived the sling discharges on clear belt to load soiled sling to automatically load tunnel

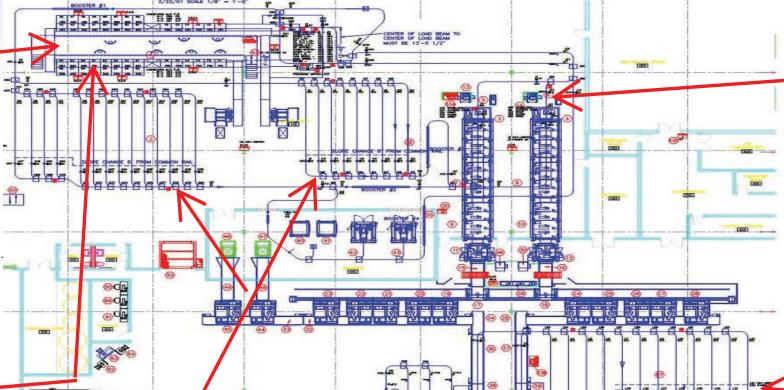


#### SOILED LINEN STORAGE RAILS

Soiled rails can store slings, in pairs, by customer and linen classification. Storage rails can be ceiling mounted or floor support mounted; rails accommodate either soft top or ring slings with optional auto sling open feature.




our custom designed systems can be either floor or ceiling supported and are created to optimize efficiency and space utilization

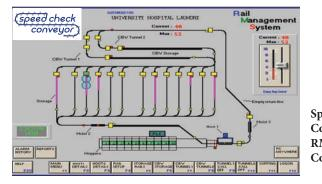


## 3" steel I—beam for strength and durability, painted for corrosion resistance

600 pound capacity, 4-wheel trolley and 6" load hooks
are standard.







Speed Check Conveyor RMS Computer Control System

## TUNNEL WASHER LOADING:

Automatic tunnel washer "call off" sling loading for multiple tunnel washers allows optimized linen mix and production control.



#### **CLEAN LINEN STORAGE RAILS:**

Automatically store and distribute "full dry" and "iron dry" linens to appropriate work area.



#### **CLEAN LINEN TAKE AWAY CONVEYORS:**

Transfer linens from folders and dry fold areas to consolidate customer cart make up.